

FITTING INSTRUCTIONS FOR

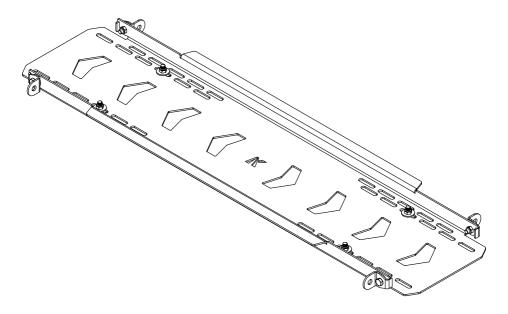
Folding Maxtrax & TRED Mounting Board

SKU

COMPATIBILITY

KS0570

Cross Bars



Included contents						
QTY	COMPONENT	QTY	COMPONENT			
1	Folding Maxtrax & TRED Board	4	M8 Nyloc Nut			
4	M8 Drop & Turn Tee Bolt	4	M8 x 24 x 2.0 DIN Flat Washer			



Bolt Torque							
DIAMETER (mm)	5mm	6mm	8mm	10mm	12mm		
NEWTON-METRES (Nm)	5 Nm	9 Nm	22 Nm	44 Nm	77 Nm		

Let's get to work.


Preparation

- It's best if we get the mounting pins attached to the Recovery board first. If you ordered a set of pins, these will have been included. If you already had some, that's great!
 If you've lost them, we know a place you can buy some...
- The genuine Maxtrax Mounting Pin Set contains 4 x pins, 4 x nyloc nuts and 4 x washers. We find it easiest to attach the pins to the mount by holding the pin in place with a spanner, while using a socket to tighten the nut.
- Ensure the final position of the pin matches the same orientation as the keyholes of your Maxtrax.
 This can vary, depending on your desired bracket placement.




Installation

- Workout the desired placement of the Mounting Board in relation to your cross bars.
- Place a T-bolt into the Mounting Board slots from underneath, securing loosely with a washer and nut, as pictured.
- Thread the T-bolts into the cross bar channels and twist to seat the nuts across the channel opening. Tighten to secure.
- 4. That's it, you're done! Now you can secure your Maxtrax easily, and simply fold the pins down when you don't need them!









Local Knowledge & Assistance

We know half the fun of building your dream 4x4 is getting your hands dirty. But we also know that sometimes, things don't go to plan. If in the pursuit to build the ultimate setup you find yourself off-track, we're here to help you get unstuck.

For further information call 07 3180 1470 or email info@kaon.com.au

Disclaimer: The products sold by KAON should not be modified, and are for use only on the vehicles specifically stated. KAON will not be liable for any damages arising out of the use or misuse of it's products. It is the customers responsibility to ensure the products are safely and property used and installed. KAON consistently seeks to improve it's products and reserves the right to make changes to any product.